

MULTILAYER CERAMIC BAND PASS FILTER

page 1 of 3

RCF-2450.000-100000-1608-W-TR

Parameters		Value	Unit
Frequency Range		2400.000 ~ 2500.000	MHz
Insertion Loss, max	@ +25 °C	1.8	dB
	@ -40 ~ 85 °C	2.1	dB
Attenuation, min	@ 800 ~ 1000 MHz	25	dB
	@ 1200 ~ 1300 MHz	22.5	dB
	@ 2000 MHz	5.5	dB
	@ 3000 MHz	10.5	dB
	@ 3600 ~ 3800 MHz	23.5	dB
	@ 4800 ~ 5000 MHz	35	dB
	@ 7200 ~ 7500 MHz	35	dB
VSWR, max		2	-
Impedance		50	Ω
Operating Temperature Range		-40 ~ +85	°C

Dimension

Figure	Symbol	Dimension (mm)
	L	1.60 ± 0.15
Top view	W	0.80 ± 0.15
T	Т	0.60 ± 0.10
	А	0.45 ± 0.15
Bottom view ≥	В	0.70 ± 0.15
	С	0.20 ± 0.15
A B Side view	D	0.20 ± 0.15
Side view	Е	0.25 ± 0.15
	F	0.30 ± 0.15

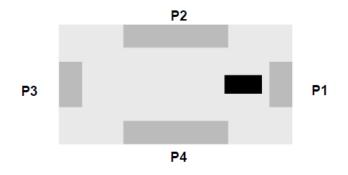


MULTILAYER CERAMIC BAND PASS FILTER

ge 2 of 3

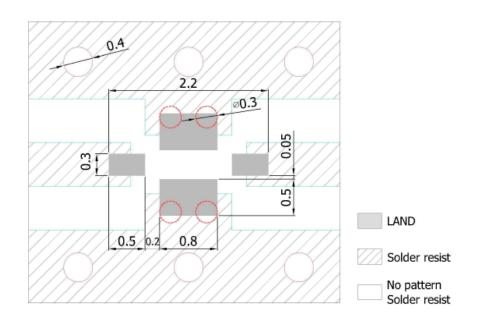
RCF-2450.000-100000-1608-W-TR

Pin Configuration



PIN	Connection	
1	Input port	
2	GND	
3	Output port	
4	GND	

Soldering Pattern



Unit: mm

Line width to be designed to match 50 $\,\Omega$ characteristic impedance, depending on PCB material and thickness.

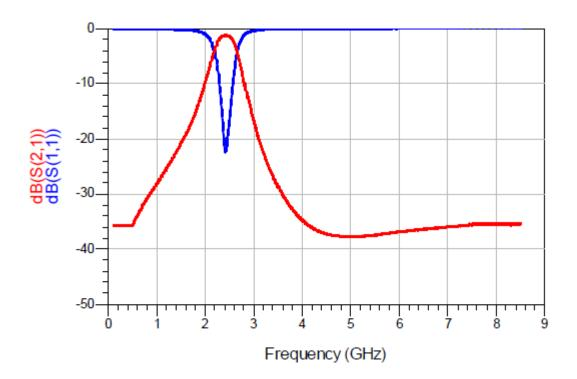


MULTILAYER CERAMIC BAND PASS FILTER

page 3 of 3

RCF-2450.000-100000-1608-W-TR

Frequency Characteristics



Railtron Electronics / RAMI Technology USA, LLC, including its affiliates, employees, agents and other persons acting on its behalf (collectively Raitron/RAMI Tech), disclaim any and all liability for any errors or inaccuracies contained in this data sheet. While Raitron/RAMI Tech has made every reasonable effort ensure the accuracy of all product information, specifications and data contained herein, Raitron/RAMI Tech does not guarantee that the informat ion is accurate, reliable or current. The product information is provided only for reference purposes only and is subject to change, correction or revision, at any time without notice. Raitron/RAMI Tech does not assume any liability arising out of an application or use of any product described herein and disclaims any warranties expressed or implied. The user of products in such applications shall assume all risks of such use and will agree to hold Raitron/RAMI Tech, harmless against all damages.

Copyright © 2016, Raltron Electronics / RAMI Technology USA, LLC. All rights reserved. No part of this document may be reproduced in any form without the prior written permission of Raltron Electronics / RAMI Technology USA

July 15, 2019