GPS AND GLONASS SMD PATCH ANTENNA

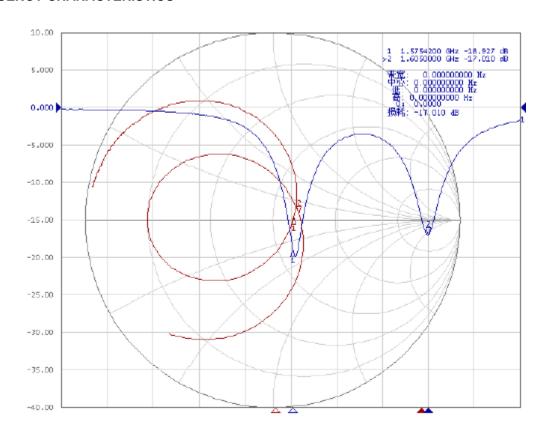
Page 1 of 2

RPA-GPGL-P-SMD-18-G

ELECTRICAL SPECIFICATION

SPECIFICATIONS	SPECIFICATIONS		UNIT
Receiving Frequency Range	1575	1602 ~ 1610	MHz
Center Frequency (with 50x50 GND Plane)	1575 ± 3	1605 ± 4	MHz
VSWR (in center frequency), max	2.5		-
Gain (Zenith), typ	1.0		dBi
Axial Ratio, max	20		dB
Polarization	RHCP		-
Impedance	50		Ω
Frequency Temperature Coefficient	0 ± 10		ppm / °C
Relative Humidity Range	55 ~ 75		%
Operating Temperature Range	-40 ~ +85		°C
Storage Temperature Range	-40 ~ +85		°C

FREQUENCY CHARACTERISTICS



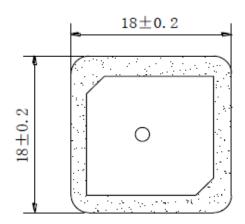


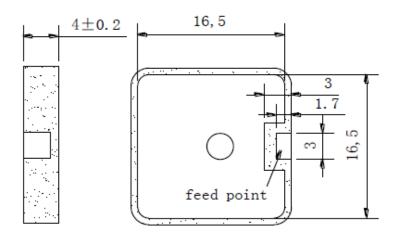
GPS AND GLONASS SMD PATCH ANTENNA

Page 2 of 2

RPA-GPGL-P-SMD-18-G

DIMENSIONS





APPROVAL

RALTRON		
DRAWN BY:	LP, April 13, 2016	
APPROVED BY:	CP, April 13, 2016	
REVISION:	A, Initial Release	

Raltron Electronics/RAMI Technology USA, LLC, including its affiliates, employees, agents and other persons acting on its behalf (collectively Raltron/RAMI Tech), disclaim any and all liability for any errors or inaccuracies contained in this data sheet. While Raltron/RAMI Tech has made every reasonable effort to ensure the accuracy of all product information, specifications and data contained herein, Raltron/RAMI Tech does not guarantee that the information is accurate, reliable or current. The product information is provided for reference purposes only and is subject to change, correction or revision, at any time without notice. Raltron/RAMI Tech does not assume any liability arising out of an application or use of any product described herein and disclaims any warranties expressed or implied. The user of products in such applications shall assume all risks of such use and will agree to hold Raltron/RAMI Tech, harmless against all damages.