

### SURFACE MOUNT MICROPROCESSOR CRYSTAL

Page 1 of 3

#### RH100-32.000-10-F-1010-TR-B1B

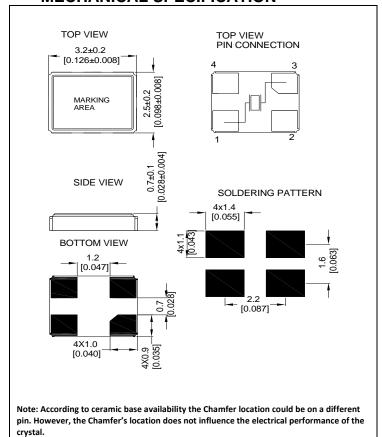
#### SPECIFICATIONS

PARAMETER		VALUE		
NOMINAL FREQUENCY		32.000 MHz		
MODE OF OSCILLATION		Fundamental		
FREQUENCY TOLERANCE AT 25°C		±10 ppm max		
FREQUENCY STABILITY	-30°C to +70°C	±10 ppm max	Û	
OVER TEMPERATURE	-30°C to +85°C	±15 ppm max		
OPERATING TEMPERATURE RANGE		-30°C to +85°C	û	
STORAGE TEMPERATURE RANGE		-40°C to +85°C		
AGING		±2 ppm first year max		
LOAD CAPACITANCE		10 pF		
EQUIVALENT SERIES RESISTANCE		30 $\Omega$ typ, 50 $\Omega$ max $\Leftrightarrow$		
SHUNT CAPACITANCE		1.04 typ, 2 pF max	仚	
UNWANTED MODE(from $F_n$ to $F_n$ +500 kHz), $R_p/R_1$		2 min		
DRIVE LEVEL		200 μW max	·	

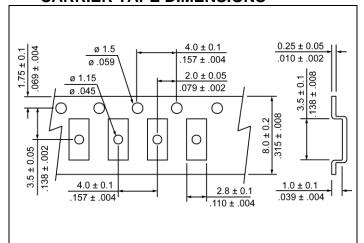


Photo is not actual part

## MECHANICAL SPECIFICATION



### CARRIER TAPE DIMENSIONS



**NOTE: REFER TO EIA-481 FOR DIMENSIONS** 

#### PACKAGING

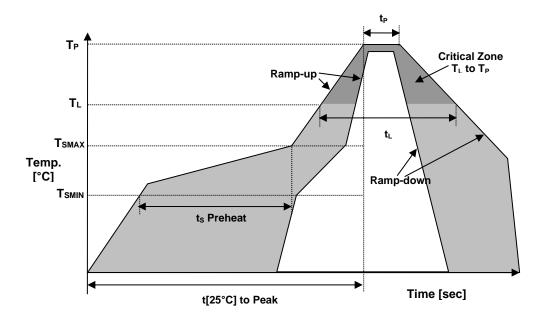
178 mm REEL DIAMETER 8 mm TAPE WIDTH, 4 mm PITCH QUANTITY: 3000 PIECES PER REEL

IN ACCORDANCE WITH EIA-481



# RH100-32.000-10-F-1010-TR-B1B

## REFLOW PROFILE



Reflow profile			
Temperature Min Preheat	T <sub>SMIN</sub>	150°C	
Temperature Max Preheat	T <sub>SMAX</sub>	200°C	
Time (T <sub>SMIN</sub> to T <sub>SMAX</sub> )	t <sub>S</sub>	60-180 sec.	
Temperature	T <sub>L</sub>	217°C	
Peak Temperature	T <sub>P</sub>	260°C	
Ramp-up rate	R <sub>UP</sub>	3°C/sec max.	
Ramp-down rate	R <sub>DOWN</sub>	6°C/sec max.	
Time within 5°C of Peak Temperature	t <sub>P</sub>	10 sec.	
Time t[25°C] to Peak Temperature	t[25°C] to Peak	480 sec.	
Time	tL	60-150 sec.	

## ENVIRONMENTAL

PARAMETER	VALUE
MOISTURE SENSITIVITY LEVEL	1
RoHS	Compliant
REACH SVHC	Compliant
HALOGEN-FREE	Compliant
ESD CLASSIFICATION LEVEL	N/A
TERMINATION FINISH	Au





### SURFACE MOUNT MICROPROCESSOR CRYSTAL

Page 3 of 3

## RH100-32.000-10-F-1010-TR-B1B

#### MARKING

R32.000 xKEyw

x – 1 or 2 Digits as Internal Production ID code

y - Year code

w – Week code

YEAR CODE		
Year	Code	
2018	8	
2019	9	
2020	0	
2021	1	
2022	2	
2023	3	
2024	4	
2025	5	
2026	6	
2027	7	
2028	8	
2029	9	

ALPHA WEEK CODE TABLE					
Week	Code	Week	Code	Week	Code
1	a	19	s	37	K
2	b	20	t	38	L
3	c	21	u	39	M
4	d	22	v	40	N
5	e	23	w	41	О
6	f	24	x	42	P
7	g	25	у	43	Q
8	h	26	Z	44	R
9	i	27	A	45	S
10	j	28	В	46	T
11	k	29	C	47	U
12	1	30	D	48	V
13	m	31	E	49	W
14	n	32	F	50	X
15	0	33	G	51	Y
16	p	34	H	52	Z
17	q	35	I		
18	r	36	J		

#### APPROVAL

DRAWN BY	KJackson, February 9, 2016	
APPROVED BY	KJackson, February 9, 2016	
REVISION	A, Initial Release	
	B, Updated to current spec levels by	
	XLiu, March 5, 2021	

Raltron Electronics / RAMI Technology USA, LLC, including its affiliates, employees, agents and other persons acting on its behalf (collectively Raltron/RAMI Tech), disclaim any and all liability for any errors or inaccuracies contained in this data sheet. While Raltron/RAMI Tech has made every reasonable effort ensure the accuracy of all product information, specifications and data contained herein, Raltron/RAMI Tech does not guarantee that the information is accurate, reliable or current. The product information is provided only for reference purposes only and is subject to change, correction or revision, at any time without notice. Raltron/RAMI Tech does not assume any liability arising out of an application or use of any product described herein and disclaims any warranties expressed or implied. The user of products in such applications shall assume all risks of such use and will agree to hold Raltron/RAMI Tech, harmless against all damages.

Copyright © 2016, Raltron Electronics / RAMI Technology USA, LLC. All rights reserved. No part of this document may be reproduced in any form without the prior written permission of Raltron Electronics / RAMI Technology USA, LLC.